NSW Arbovirus Surveillance and Mosquito Monitoring 2022-2023

Weekly Update: Week ending 11 March 2023 (Report Number 21)











Summary

Arbovirus Detections

- Sentinel Chickens: There were no seroconversions in sentinel chickens.
- Mosquito Isolates: There were no detections of Ross River virus, Barmah Forest virus, Murray Valley
 encephalitis virus, Kunjin virus or Japanese encephalitis virus in collected mosquitoes.

Mosquito Abundance

- Inland: LOW at Albury, Armidale, Balranald, Bourke, Cootamundra, Corowa, Forbes, Mathoura, Moama, Moree, Murrumbidgee, Narrandera, Temora, Wagga Wagga, Walgett, Yass and Young, MEDIUM at Deniliquin, HIGH at Griffith.
- Coast: LOW at Byron Bay, Coffs Harbour, Kempsey, Kiama, Millbank, Murwillumbah, Nambucca, Port Macquarie, Shoalhaven, Wauchope, Wollongong and Wyong, MEDIUM at Tweed Heads, HIGH at Bega, Gosford and Lake Cathie, VERY HIGH at Ballina and Newcastle.
- Sydney: LOW at Earlwood and Georges River, MEDIUM at Camden, Canada Bay, Hawkesbury, Hills Shire, Northern Beaches, Penrith and Sydney Olympic Park, HIGH at Bankstown and Liverpool, VERY HIGH at Parramatta.

Environmental Conditions

- Climate: In the week ending 11 March 2023, rainfall was low in NSW. About average rainfall is predicted for the coast and below average rainfall elsewhere in NSW for April. Minimum temperatures are likely to be about average in NSW in April. Maximum temperatures are likely to be above average in northern NSW and about average elsewhere for April.
- Tides: High tides over 1.8 metres are predicted for 19-22 March, which could trigger hatching of Aedes vigilax.

Human Arboviral Disease Notifications

Ross River Virus: 7 cases were notified in the week ending 25 February 2023.

• Barmah Forest Virus: 5 case was notified in the week ending 25 February 2023.

Comments and other findings of note

Numbers of mosquitoes collected have decreased significantly in inland locations. Collections of *Culex annulirostris*, a vector for Murray Valley encephalitis virus (MVEV), are low. The last seroconversion for MVEV antibodies in a sentinel chicken was from a collection made on 23 February 2023 and the last detection of MVEV in mosquitoes was from a collection on 21 February 2023. These data suggest that the risk of MVEV transmission to humans is much lower now than it was in January and February this year. However, <u>mosquito bite prevention</u> should continue to be practiced to prevent infection from a range of mosquito-borne viruses.

Weekly reports are available at:

www.health.nsw.gov.au/Infectious/mosquito-borne/Pages/surveillance.aspx

Please send questions or comments about this report to:

Surveillance and Risk Unit, Environmental Health Branch, Health Protection NSW: hssq-ehbsurveillance@health.nsw.gov.au

Testing and scientific services are provided by the Department of Medical Entomology, NSW Health Pathology, Institute of Clinical Pathology and Medical Research (ICPMR) for mosquito surveillance, and the Arbovirus Emerging Diseases Unit, NSW Health Pathology (ICPMR) for sentinel chicken surveillance.

The arbovirus surveillance and mosquito monitoring results in this report remain the property of the NSW Ministry of Health and may not be used or disseminated to unauthorised persons or organisations without permission.

Cover photos:

SPHN (EH) 220867

Arbovirus Detections

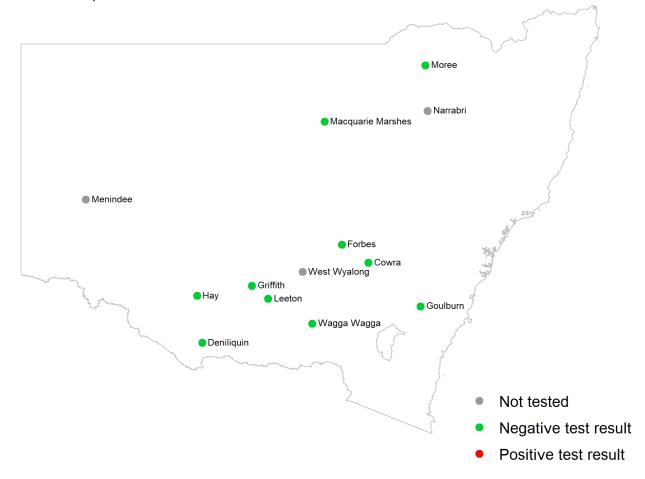
This section details detections of Murray Valley encephalitis virus, Kunjin virus, Ross River virus, Barmah Forest virus and Japanese encephalitis virus in the NSW Arbovirus Surveillance and Mosquito Monitoring Program.

Sentinel chickens

Chickens are bled for detection of antibodies directed against Murray Valley encephalitis virus, Kunjin virus and Japanese encephalitis virus, indicating exposure to these viruses. Test results for the past two weeks are shown in the map below and all positive test results for the season are detailed in the table. A positive test result indicates one or more chickens in a flock tested positive for the <u>first time</u> to antibodies directed against a particular virus, indicating newly acquired infection.

Sentinel chicken antibody test results for samples collected in the two weeks to 11 March 2023

There were no positive test results.



Positive test results in the 2022-2023 surveillance season

Date of sample collection	Location	Virus
12 January 2023	Menindee	Murray Valley encephalitis
12 January 2023	Menindee	Kunjin
19 January 2023	Menindee	Murray Valley encephalitis
20 January 2023	Macquarie Marshes	Murray Valley encephalitis
26 January 2023	Menindee	Murray Valley encephalitis
29 January 2023	Leeton	Murray Valley encephalitis
5 February 2023	Menindee	Murray Valley encephalitis
5 February 2023	Menindee	Kunjin
6 February 2023	Deniliquin	Murray Valley encephalitis
6 February 2023	Forbes	Murray Valley encephalitis
6 February 2023	Hay	Murray Valley encephalitis
6 February 2023	Macquarie Marshes*	Murray Valley encephalitis
12 February 2023	Deniliquin	Murray Valley encephalitis
12 February 2023	Leeton	Murray Valley encephalitis
12 February 2023	Leeton	Kunjin
13 February 2023	Macquarie Marshes	Murray Valley encephalitis
13 February 2023	Macquarie Marshes	Kunjin
14 February 2023	Forbes	Murray Valley encephalitis
19 February 2023	Leeton	Murray Valley encephalitis
19 February 2023	Leeton	Kunjin
21 February 2023	Hay	Murray Valley encephalitis
23 February 2023	West Wyalong	Murray Valley encephalitis

^{*}Chickens in Macquarie Marshes had previously seroconverted to Murray Valley encephalitis virus and continue to test positive for antibodies to this virus.

Mosquito isolates

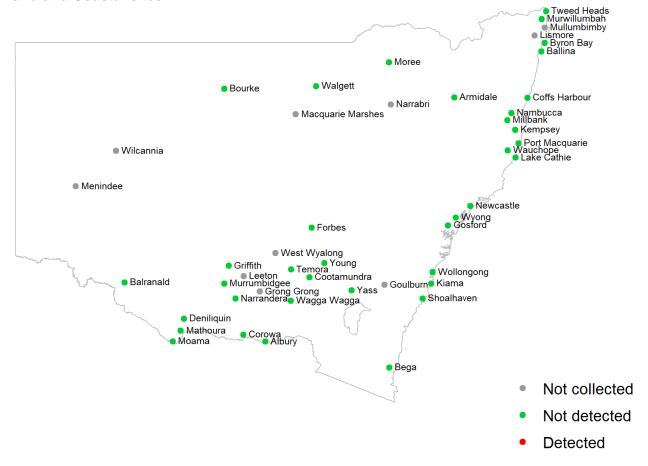
Whole grinds of collected mosquitoes are tested for arbovirus nucleic acids to determine the presence of arboviruses in mosquitoes. Test results for detections of Ross River virus, Barmah Forest virus, Murray Valley encephalitis virus, Kunjin virus and Japanese encephalitis virus for the past week are shown in the maps below. Detections of all arboviruses (including Edge Hill virus and Stratford virus) for the season are detailed in the table.

Test results for mosquito trapping sites reported in the week ending 11 March 2023

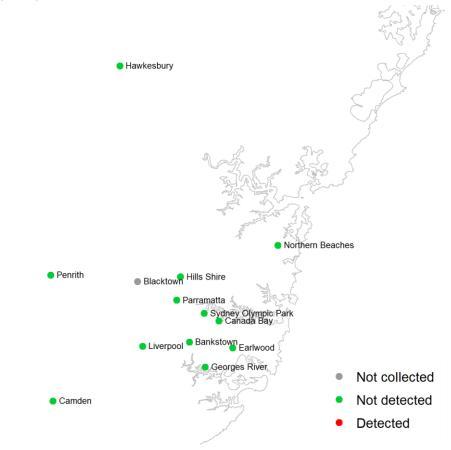
There were no detections of Ross River virus, Barmah Forest virus, Murray Valley encephalitis virus, Kunjin virus or Japanese encephalitis virus.

Note, detections of Stratford virus are detailed in the table.

Inland and Coastal sites



Sydney sites



Arboviruses detected in the 2022-2023 surveillance season

		Virus
14 November 2022	Macquarie Marshes	Barmah Forest
15 November 2022	Griffith	Ross River
22 November 2022	Griffith	Barmah Forest
5 December 2022	Leeton	Barmah Forest
5 December 2022	Temora	Ross River
5 December 2022	Grong Grong	Edge Hill
6 December 2022	Deniliquin	Barmah Forest
6 December 2022	Griffith	Barmah Forest
12 December 2022	Grong Grong	Barmah Forest
13 December 2022	Penrith	Edge Hill
4 January 2023	Menindee	Murray Valley encephalitis
9 January 2023	Corowa	Ross River
9 January 2023	Corowa	Edge Hill
9 January 2023	Young	Barmah Forest
10 January 2023	Griffith	Murray Valley encephalitis
10 January 2023	Menindee	Murray Valley encephalitis
16 January 2023	Griffith	Murray Valley encephalitis
17 January 2023	Mathoura	Murray Valley encephalitis
17 January 2023	Moama	Murray Valley encephalitis
23 January 2023	Macquarie Marshes	Murray Valley encephalitis
23 January 2023	Macquarie Marshes	Kunjin
23 January 2023	Temora	Murray Valley encephalitis
23 January 2023	Griffith	Kunjin
23 January 2023	Balranald	Murray Valley encephalitis
30 January 2023	Albury	Murray Valley encephalitis
30 January 2023	Mathoura	Murray Valley encephalitis
31 January 2023	Leeton	Murray Valley encephalitis
6 February 2023	Griffith	Murray Valley encephalitis
13 February 2023	Macquarie Marshes	Murray Valley encephalitis
13 February 2023	Corowa	Murray Valley encephalitis
19 February 2023	Moree	Edge Hill
20 February 2023	Corowa	Murray Valley encephalitis
21 February 2023	Deniliquin	Murray Valley encephalitis
6 March 2023	Kiama	Stratford
7 March 2023	Wyong	Stratford
7 March 2023	Penrith	Stratford

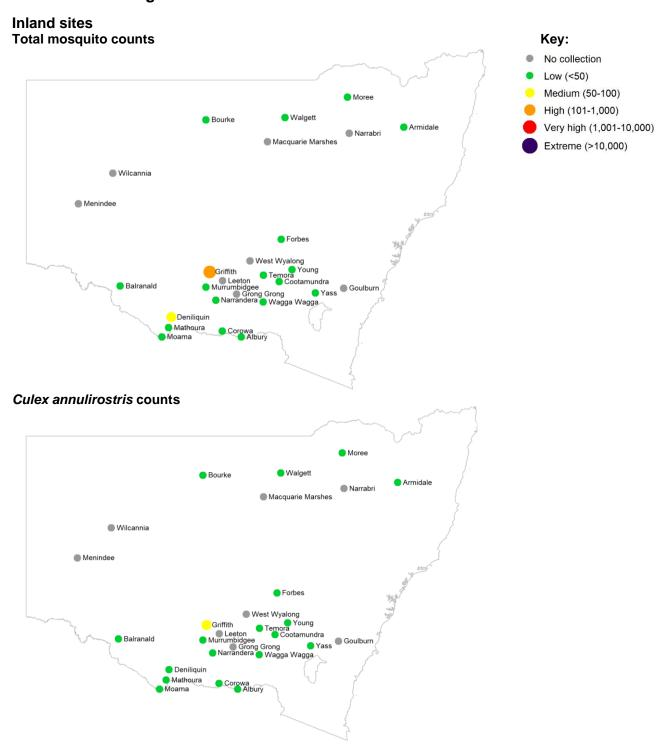
Note:
Human cases of Edge Hill virus and Stratford virus have rarely been reported. Infection may present as a mild self-limiting febrile illness with body aches.

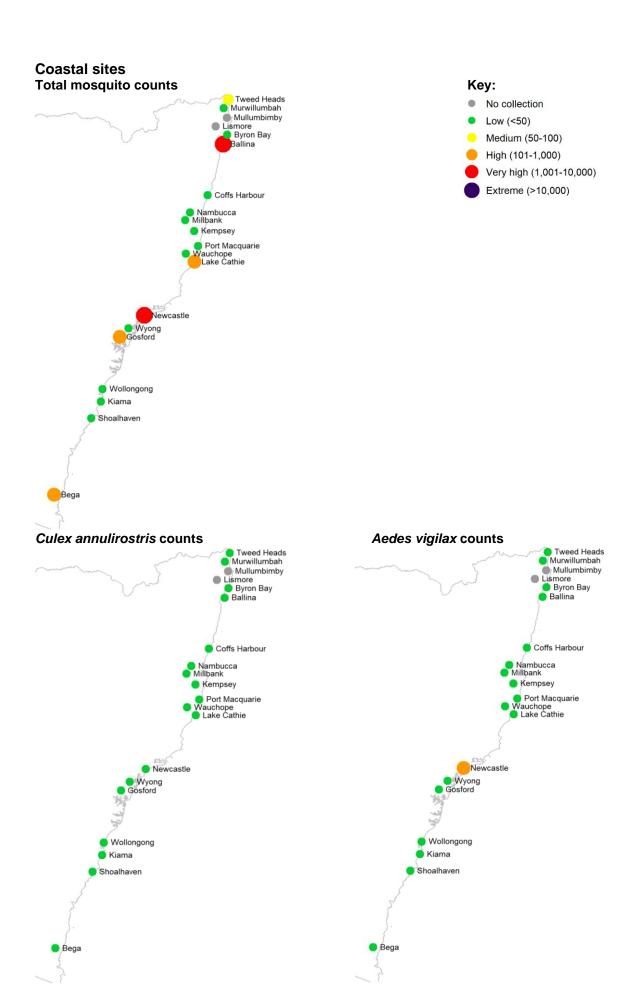
Mosquito Abundance

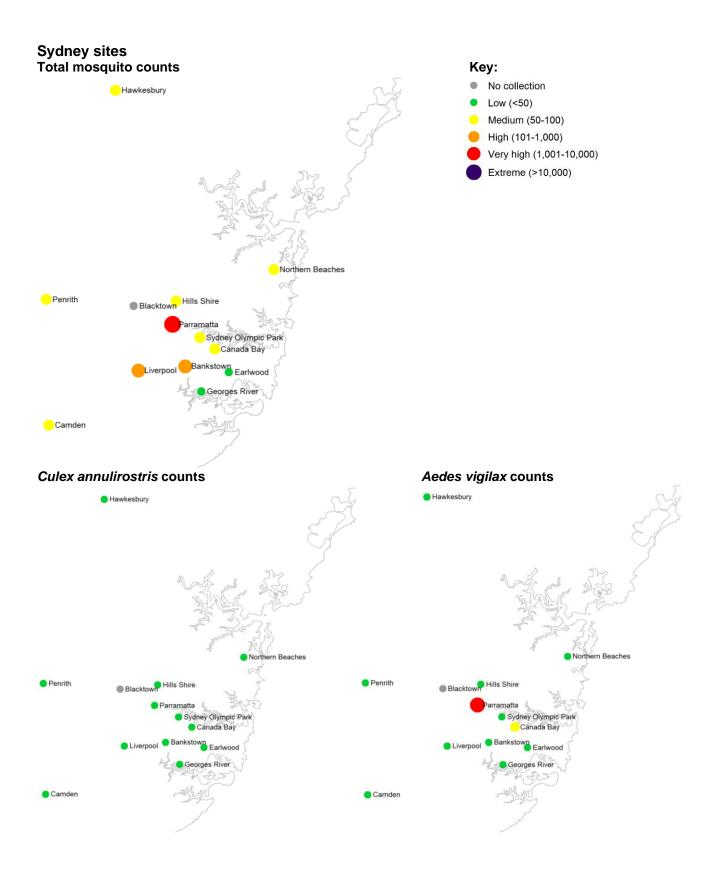
This section details counts of mosquitoes in the NSW Arbovirus Surveillance and Mosquito Monitoring Program. Each location represents the count average for all trapping sites at that location for the most recent week that collections were provided prior to preparation of this report.

Culex annulirostris and Aedes vigilax are vectors of interest for Ross River virus and Barmah Forest virus, Culex annulirostris is also a vector for Japanese encephalitis virus.

Mosquito counts (average per trap per location) for mosquito trapping sites reported in the week ending 11 March 2023








Mosquito counts for the 2022-23 surveillance season Inland

"Cx. annul" refers to Culex annulirostris and "Ae. vigilax" refers to Aedes vigilax.

WEEK ENDING Oct-22 Nov-22 Dec-22 Jan-23 Feb-23 Mar-23 Apr-23 May-23 11 18 25 Location Mosquito 15 22 29 12 19 26 3 17 24 31 14 21 28 11 18 25 8 | 15 | 22 | 29 | 6 | 13 Cx. annul Total Albury Cx. annul Armidale Total Cx. annul Total Balranald Cx. annul Total Bourke Cx. annul Cootam undra Total Cx. annul Total Corowa Cx. annul Total Deniliquin Cx. annul Forbes Total Cx. annul Total Goulburn Cx. annul Total Griffith Cx. annul Total **Grong Grong** Cx. annul Total Leeton Cx. annul Macquarie Total Marshes Cx. annul Total Mathoura Cx. annul Total Menindee Cx. annul Total Moama Cx. annul Total Moree Cx. annul Total Murrumbidgee Cx. annul Total Narrabri Cx. annul Total Narrandera Cx. annul Temora Total Cx. annul Total Wagga Wagga Cx. annul Total Walgett Cx. annul Total West Wyalong Cx. annul Total Wilcannia Cx. annul Total Yass Cx. annul Total Young

Key:



Coastal

													w	FFK I	ENDIN	NG															
			Oct-2	2		No	v-22			Dec-2	2		Jan-23				Fel	o-23			Ma	r-23		Apr-23						y-23	
Location	Mosquito	15			5		19	26	3	17		31	7		21	28	4			25	4		18	25	1	8	15	22	29	6	13
Ballina	Cx. annul																														
	Ae. vigilax																														
	Total																														
Bega	Cx. annul																														
· ·	Ae. vigilax																														
	Total																														
Byron Bay	Cx. annul																														
	Ae. vigilax																														
	Total																														
Coffs Harbour	Cx. annul																														
	Ae. vigilax																														
	Total																														
Gosford	Cx. annul																														
	Ae. vigilax																														
	Total																														
Kempsey	Cx. annul																														
,,,,,,	Ae. vigilax																														
	Total																														
Kiama	Cx. annul																														
	Ae. vigilax																														
	Total																														
Lake Cathie	Cx. annul																														t
	Ae. vigilax																														t
	Total																														
Lismore	Cx. annul																														t
LISHIOLE	Ae. vigilax																														\vdash
	Total												1																		\vdash
Millbank	Cx. annul																														
WIIIDAIIK	Ae. vigilax												1			_		_				_									<u> </u>
	Total																														\vdash
Mullumbimby	Cx. annul																														
Withinitibilitiby	Ae. vigilax																														\vdash
	Total																														\vdash
Murwillumbah	Cx. annul																														\vdash
William William	Ae. vigilax																														\vdash
	Total			_												-		_				-									+
Nambucca	Cx. annul																														
Nambucca	Ae. vigilax																														
	Total																														\vdash
Newcastle	Cx. annul																					-									+
Newcastie	Ae. vigilax																														
	Total																														
Port Macquarie																_		_													+
Port Wacquarie	Ae. vigilax																														
	Total																														
Shoalhaven	Cx. annul																														
Siloailiaveli	Ae. vigilax				-		-									-						-									\vdash
	Total																														
Tweed Heads	Cx. annul																														
i weeu neads	Ae. vigilax																							—							
	Total																														\vdash
Mauahana	Cx. annul																							-							+-
Wauchope	Ae. vigilax																							!							+-
	Total																							-							+-
M/- II																								-							+
Wollongong	Cx. annul	1											-										-	-				-			+-
	Ae. vigilax																							<u> </u>							₩
	Total																							!							₩
Wyong	Cx. annul			1																				-							₩
	Ae. vigilax																							1	l	l			l		1

Sydney

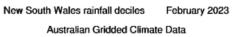
Syuney																WEE	K ENI	DING														
		Oct-22			Nov	/-22				Dec-22	2			Jar	1-23			Fel	b-23			Ma	r-23		Apr-23					May-23		
Location	Mosquito	15	22	29	5	12	19	26	3	10	17	24	31	7	14	21	28	4	11	18	25	4	11	18	25	1	8	15	22	29	6	13
Bankstown	Cx. annul																					•	•									
	Ae. vigilax																															
	Total																															
Blacktown	Cx. annul																															
	Ae. vigilax																															
	Total																															
Camden	Cx. annul																															
	Ae. vigilax																															
	Total																															
Canada Bay	Cx. annul																															
	Ae. vigilax																															
	Total																															
Earlwood	Cx. annul																															
	Ae. vigilax																															
	Total																															
Georges	Cx. annul																															
River	Ae. vigilax																															
	Total																															
Hawkesbury	Cx. annul																															
	Ae. vigilax																															
	Total																															
Hills Shire	Cx. annul																															
	Ae. vigilax																															
	Total																															
Liverpool	Cx. annul																															
	Ae. vigilax																															
	Total																															
Northern	Cx. annul																															
Beaches	Ae. vigilax																															
	Total																															
Parramatta	Cx. annul																															
	Ae. vigilax																															
	Total																															
Penrith	Cx. annul																															
	Ae. vigilax																															
	Total																															
Sydney	Cx. annul																															
Olympic Park	Ae. vigilax																															
ĺ	Total																															

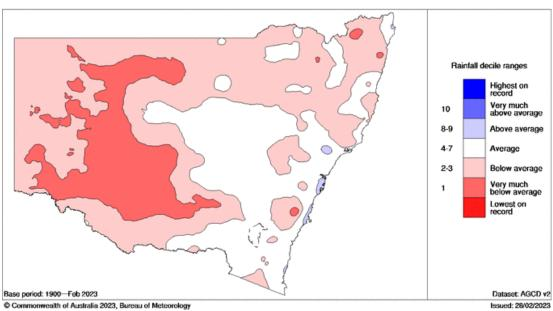
Environmental Conditions

Mosquitoes require water to breed. Rainfall and tides (for the salt marsh mosquito, *Aedes vigilax*) are important contributing factors for proliferation of mosquito numbers. Unseasonably warm weather can also contribute to higher mosquito numbers.

Rainfall

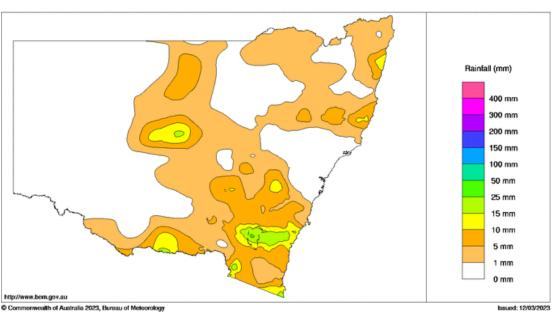
In February, rainfall was below average in western and northern NSW and average for most other areas of the state. In the week ending 11 March 2023, rainfall totals were low in NSW.





New South Wales Rainfall Totals (mm) Week Ending 11th March 2023

Australian Bureau of Meteorology



Source: Australian Government, Bureau of Meteorology: s

Next month's rainfall and temperature outlook

The Bureau of Meteorology's rainfall outlook predicts that NSW is likely to receive about average rainfall along the coast and below average rainfall elsewhere in April. www.bom.gov.au/climate/outlooks/#/rainfall/median/monthly/0

The Bureau of Meteorology's temperature outlook predicts that minimum temperatures are likely to be about average in NSW in April. Maximum temperatures are likely to be above average in northern NSW and about average elsewhere

www.bom.gov.au/climate/outlooks/#/temperature/maximum/median/monthly/0 www.bom.gov.au/climate/outlooks/#/temperature/minimum/median/monthly/0

Tides

Tidal information is relevant for the prediction of the activity of the salt marsh mosquito, *Aedes vigilax*. Typically for NSW, high tides of over 1.8 m, as measured at Sydney, can induce hatching of *Aedes vigilax* larvae. Predicted tide heights can provide some indication of when this is likely to occur.

Dates of predicted high tides of over 1.8 m at Sydney (Fort Denison)

19-22 March 2023

Source: Australian Government, Bureau of Meteorology: www.bom.gov.au/australia/tides/#l/nsw-sydney-fort-denison
Note: Measured tides at Sydney Port Jackson for the current week are available from the NSW Government, Manly Hydraulics Laboratory: https://mhl.nsw.gov.au/Data-OceanTide.

Human Arboviral Disease Notifications

Under the *NSW Public Health Act 2010*, human arboviral infections are notifiable in NSW. The NSW Health Communicable Diseases Weekly Report (CDWR) reports confirmed and probable case numbers by the week they are received by the NSW notifiable diseases surveillance system, and is available at: www.health.nsw.gov.au/Infectious/reports/Pages/CDWR.aspx.

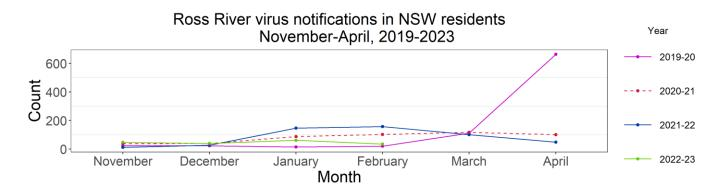
The data for Ross River virus and Barmah Forest virus from the CDWR for the latest reported 3 weeks are below.

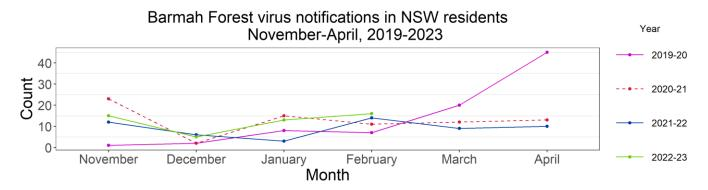
Recent notifications of Ross River virus and Barmah Forest virus infections in humans (by date of case report received)

		Week								
	Latest week (19 – 25 Feb 2023)									
Ross River virus	7	12	6							
Barmah Forest virus	5	3	2							

Source: CDWR, Communicable Diseases Branch, Health Protection NSW, NSW Health

Notifications of Ross River virus and Barmah Forest virus infections, <u>by month of disease onset</u> (the earlier of patient-reported onset or specimen collection date), are available online at: www1.health.nsw.gov.au/IDD/pages/data.aspx. The following figures show this data for November to April of the current NSW Arbovirus Surveillance and Mosquito Monitoring season (2022-2023), and the same period in the previous three years.





Source: NSW Health Notifiable Conditions Information Management System (NCIMS), Communicable Diseases Branch and Centre for Epidemiology and Evidence, NSW Health

Notes: The data for the previous month are the notifications to date (data extracted on 13 March 2023). Notifications are for NSW residents, regardless of whether the infection was acquired or diagnosed in NSW. Notifications of Ross River virus and Barmah Forest virus infection lag the date of acquiring the infection due to the time taken for symptom development, diagnosis, notification, and other factors. The weekly numbers by date of notification are useful for monitoring recent short-term trends but represent infections that were acquired some time ago. The monthly numbers by date of onset are more timely but less exact because they represent the earlier of patient-reported onset or specimen collection date and are therefore useful for monitoring general trends in human arboviral disease over the course of a season.