
0

Towards Zero Suicides Building on Aboriginal Communities' Resilience Initiative

ARTWORK GUIDELINES







NSW HEALTH

CONTENTS

SECTION 1: OVERVIEW

1.1	Introduction	04
1.2	Protocols for use	06

SECTION 2: CULTURAL GRAPHICS

2.1	Cultural graphics overview	08
2.2	Variations	10

2.3 Correct use of cultural elements 12

SECTION 3: APPLICATIONS

3.1	Corporate applications	14
3.2	Publications	15
3.3	Collateral	16
3.4	Two-colour applications	17
3.5	Merchandise	18

For further information regarding these guidelines, or to request digital files, please contact:

Aboriginal Mental Health Mental Health Branch, Ministry of Health Level 8, 1 Reserve Road St. Leonards, NSW 2065 T: +61 (0)2 9424 5967 Matthew.Trindall@health.nsw.gov.au

Copyright © Ministry of Health. All rights reserved.


All other brand, product and service names are, or may be, trademarks of (and are used to identify products and services of) their respective owners.

Version 1, March 2023

SHPN (MH) 230043 ISBN 978-1-76023-428-7

SECTION 1: OVERVIEW

1.1	Introduction	04
1.2	Protocols for use	06



Introduction

Aboriginal people are a key priority group for suicide prevention in NSW. The rate of suicide among Aboriginal communities in NSW is twice as high as non-Aboriginal people, and suicide is the 4th leading cause of death for Aboriginal people in NSW (compared to 17th for non-Aboriginal people).

The Towards Zero Suicides Building on Aboriginal Communities' Resilience initiative responds to the voice of NSW Aboriginal leaders and communities emphasising the importance of locally-designed and led, culturally appropriate suicide prevention and wellbeing activities to address the suicide rate in NSW Aboriginal communities. The initiative is established on the recognition that mainstream models of suicide prevention have not been successful in reducing the suicide rate among NSW Aboriginal communities.

The initiative is a joint partnership between Aboriginal Community Controlled Health Organisations (ACCHOs), the Aboriginal Health and Medical Research Council of NSW (AH&MRC), and the Ministry of Health and promotes social and emotional wellbeing by celebrating and reconnecting people to culture and by promoting Aboriginal identity through building on community strength and cohesion.

Recognising this, the Ministry of Health commissioned this master artwork to depict the initiative's story and impact in community, while highlighting the collaboration between ACCHOs, the AH&MRC, and the Ministry of Health.



This digital artwork has been created for use across all materials that relate to the Towards Zero Suicides Building on Aboriginal Communities' Resilience initiative.

The artwork is more than just a design. It speaks to the strength, resilience and diversity of NSW Aboriginal communities, as well as the impact of suicide within those communities. The artwork celebrates community and connection, recognising the importance of each person to their families and community. It also represents the values of NSW Health - collaboration, openness, respect, empowerment.

This artwork and its elements now form part of the initiative's identity, providing a common base for clear, consistent, unified, credible and effective communication about the Towards Zero Suicides Building on Aboriginal Communities' Resilience initiative and the work of NSW Aboriginal communities, the AH&MRC, and the Ministry of Health in supporting Aboriginal social and emotional wellbeing and strengthening local suicide prevention responses.

These guidelines have been created to ensure the artwork is used in the most appropriate and respectful way that ensures a professional, unified and consistent brand identity.



Page 6 Towards Zero Suicides Building on Aboriginal Communities' Resilience Initiative - Artwork Guidelines

1.2 Protocols for use

The following protocols will provide direction to Aboriginal Community Controlled Health Organisations (ACCHOs), Aboriginal Health and Medical Research Council of NSW (AH&MRC), and Ministry of Health staff and those who access the initiative's branding to ensure the production of high-quality communication materials, correct application of the artwork and adherence to approval processes.

This artwork and its elements are to be used in all materials that associate with the Towards Zero Suicides Building on Aboriginal Communities' Resilience initiative and associated pr ograms.

Acknowledgement for Artwork

 \bigcirc

Any use of this Aboriginal artwork needs to acknowledge its meaning (story) and the artist. All materials featuring this artwork should include the following:

The artwork illustrated throughout this document reflects the Towards Zero Suicides Building on Aboriginal Communities' Resilience initiative and how it collaborates with and shares values NSW Aboriginal communities to foster greater knowledge, awareness and success of suicide prevention and social and emotional wellbeing services for local communities.

Artwork by Jasmine Miikika Craciun

Approval for use

Use of this artwork and its elements must be approved by the Mental Health Branch, Ministry of Health and the AH&MRC.

Email: Matthew.Trindall@health.nsw.gov.au





Jasmine Miikika Craciun, Barkindji and Malyangapa artist

SECTION 2: CULTURAL GRAPHICS

2.1	Cultural graphics overview	80
2.2	Variations	10
2.3	Correct Use of Cultural Graphics	12

2.1 Cultural graphics overview

The master artwork may be used in whole, or in part, depending on the type of material it is being applied to. Whole portions of the master artwork may be used, and/or individual cultural graphics from within the artwork may be used.

Primary Elements

The primary elements are produced from the main sections of the artwork, consisting of eight layers:

1. Ripples

This layer is reminiscent of ripples which aims to portray the positive impact each of our lives and presence makes in community.

2. Connected dots

The connected dots represent the journeys each of us takes through life and the obstacles encountered. Each circle represents a significant moment in life, with the continuous line of resilience taking us onward.

3. Lines

These lines represent the paths taken in life and the many paths still to take.





2. Connected Dots



3. Lines

4. Connected circles

The connected circles portray community networks and the people we rely on in the most challenging times.

5. Artefacts

Country is an important aspect of identity and sense of place. This layer is about representing the many different countries that make up who we are. This layer is made up with varied items and artefacts found across our diverse landscape.

6. Buildings and landscape

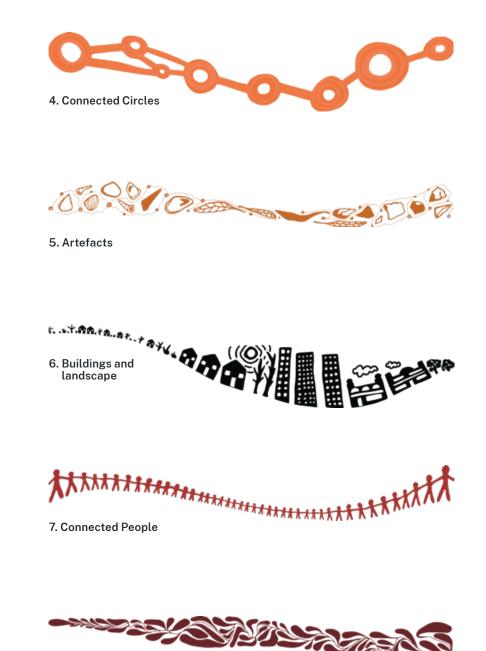
This row was created to represent all of the different communities affected by suicide. It speaks to the diverse rural, regional, coastal, and urban Aboriginal communities in NSW, across which our struggles are shared.

7. Connected people

This layer signifies your place within your family and community and the connection you have with them. This layer is reminiscent of paper cutout people - when one is removed, the chain will never be the same. This layer recognises the importance of each person in their community and how significant our place is in each of our families, where we are loved and cared for.

8. Seafern

This vine is representative of the Muloobinba Seafern in Newcastle, and often appears in the work of the artist. Here, the presence of the vine signifies that change is always happening and growth into a more positive space is possible.



8. Seafern

2.2 Variations

()

Primary element variations

The primary elements can be used in full colour or mono colour.



Primary elements – full colour



Primary elements – mono



Secondary element variations

The secondary elements can be used in full colour or mono colour.





Secondary elements – mono

2.3 Correct use of cultural graphics

It is important that the artwork and elements are all used in the most appropriate and correct way that uphold the integrity of the artwork, and represent the Towards Zero Suicides Building on Aboriginal Communities' Resilience initiative, as well as ACCHOS, the AH&MRC, and the Ministry of Health, accurately and professionally.

The following pages illustrate a number of examples featuring the correct application of the artwork across a variety of materials.

Here we have included some examples of incorrect use of the artwork.



DO NOT distort or reshape



DO NOT place the cultural elements on photographic backgrounds that may compromise legibility



DO NOT place the cultural elements behind text where that may compromise legibility



DO NOT use drop shadow



DO NOT use alternate colours

SECTION 3: APPLICATIONS

3.1	Corporate applications	14
3.2	Publications	15
3.3	Collateral	16
3.4	Two-colour applications	17
3.5	Merchandise	18


AH&MRC


3.1 Corporate applications


	AH&MRC
	Ref: [Click here to enter Reference Number] [Click here to enter a Date]
	[Click here to enter Name] [Click here to enter Address] [Click here to enter Suburb, State and Postcode]
Re	r [Click here to enter Subject Line]
De	ar [Click here to enter Name],
•	Important – Double-click in the footer to add contact details. Keep the 'Subject Line' short. Use 'Styles' to format paragraphs. Don't manually format paragraphs. If the style doesn't look right, put your cursor anywhere in the paragraph, click 'Clear All' in 'Styles' pane, and reapply the correct style.
•	Standard document text should use 'Body Text' style, not 'Normal' style
•	Whenever you paste text from another document, keep text only by right-clicking, under Paste Options select Keep Text Only , then apply the relevant template styles. Don't assume that styles have been correctly applied.
•	Create bullet points using 'List Bullet', 'List Bullet 2' and 'List Bullet 3' styles. Don't use the bullet button in the toolbar.
•	Create numbered lists with 'List Number', 'List Number 2' and 'List Number 3' styles. Don't use the list button in the toolbar.
	If your lists or bullets go more than 3 levels deep, they are too complex – simplify your content.
•	in your lot of ballete ge more than o levels deep, mey are too complex. Simplify your contents
•	Use 'Page Break', not 'Section Break' when necessary.
•	
•	Use ' Page Breek ', not 'Section Break' when necessary. Check ' Accessibility – go to 'File' then 'Info' and in 'Check for Issues' click on 'Check
• Sii	Use 'Page Break', not 'Section Break' when necessary. Check 'Accessibility' - go to 'File' then 'Info' and in 'Check for Issues' click on 'Check Accessibility', then fix all the 'Errors'.

Letter head

()







Pull-up banner

Pull-up banner

BECROBERCE C

Spread 4


3.2 Publications



Spread 3

3.3 Collateral

Poster





DL Brochure

84%*

AH&MRC

HEADING

HEADING

HEADING Staff wellbeing, may also be able to be reduced. Current

taff wellbeing, may also b ble to be reduced. Current

Staff wellbeing, may also be able to be reduced. Current

Initial referral is the

first contact beal

process combines

Court-based

After a place on

3.4 Two-colour applications



Cover



Seconday header

be reduced.

GRAPH TITLE

Inside spread

1000 600 200

These improvements have the potential to improve the quality of life of this group and their families,

reduce the use of seclusion and restraint, and improve the wellbeing of staff. Current operational

costs and risks related to very long hospital stays, the use of 1 to 1 nursing, physical damag

DL brochure cover

FACT SHEET: Heading goes here 01 Title goes here Care for people experiencing the most extrem behavioural and psychological symptoms of Seconday header Subheading goes here dementia (BPSD) is one of the most difficult challenges in health care. This report describes staff. Current operational costs and risks related to very long hospital stays, the use of 1 to 1 nursing, physical damage to units and staff wellbeing, may also be able to be reduced. the characteristics, prevalence and current health service use of this group. Intro para goes here, intro para goes here, Intro para NSW Health has a significant on ensuring quality, person centered care for the person NS Health has a significant ongoing role to play in ensuring quality, person centered care for the person NSW Health goes here, intro para goes here, Intro para goes here, nits and staff wellbeing may also be able to be reduce intro para goes here, Intro para goes here, intro para a significant ongoing role to play in ensuring quality, person goes here. Seconday header ality of life of this s Seconday header taff. Current oper and risks related to very lon These improvements have the potentia pital stays, the use of 1 to 1 nursing, physical damage t to improve the quality of life of this group and their families, reduce the use of seclusion and restraint, and nits and staff wellbeing, may also TABLE C ays, the use of 1 to 1 nursing, physic aff wellbeing, may also be able to b improve the wellbeing of staff. Current operational costs and risks related to very long hospital stays, the use of 1 to 1 perational costs and risks related to very long hospita tays, the use of 1 to 1 nursing, physical damage to unit WHA Initial referral is the first contact beal nursing, physical damag be reduced. process combines infate in the Drug Court Program nd staff wellbeing, mastays, the use of 1 to 1 nursing, hysical damage to units and staff wellbeing, may also Court-based clinician visical damage to units and staff wellheing make able WHEN • After a place on the DCP has been TABLE HEADER C0 Inside spread WHAT Initial referral is the first contact eal process combines infate in the Drug Court Program WHO Court-based clinician WHEN After a place on the DCP has Seconday header Intro para goes here, intro para goes here, Intro para goes here, These improvements have the potential to improve the intro para goes here, Intro para quality of life of this group and their families, reduce goes here, intro para goes here, the use of seclusion and restraint, and improve the wellbeing of staff. Current operational costs and risks Intro para goes here, intro para related to very long hospital stays, the use of 1 to 1 goes here. nursing, physical damage to units and staff wellbeing Address: goes here, body goes here, body goe 84% silik. may also be able to be reduced. Current operational Email: goes here, body goes here, body costs and risks related to very long hospital stays, the use of 1 to 1 nursing, physical damage to units and staf Two line header NSW Website: www.here, body goes here, bod wellbeing may also be able to be reduced amail test goes here

Fact sheet

HEADING Staff wellbeing, may also be able to be reduced. Current

HEADING

operational costs and risks

Staff wellbeing, may also be

able to be reduced. Current perational costs and risks HEADING

Staff wellbeing, may also be able to be reduced. Current operational costs and risks

100

100

3.5 Merchandise



Tote bag – full colour



T-shirt – full colour



Greeting card – full colour



Tote bag – mono



T-shirt – mono



Greeting card – mono





