## MLHD - ED NOW



#### Prepared by Dr Shane Curran and Thomas Glanville

An initiative of - WWRRH Emergency Department and MLHD Finance and Performance

March 2016



#### What is an ideal?

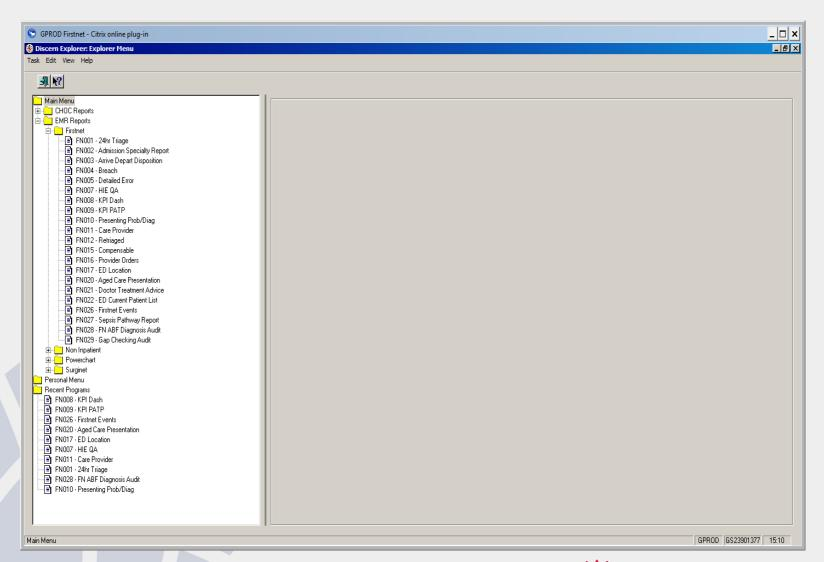
Relevant

Useful

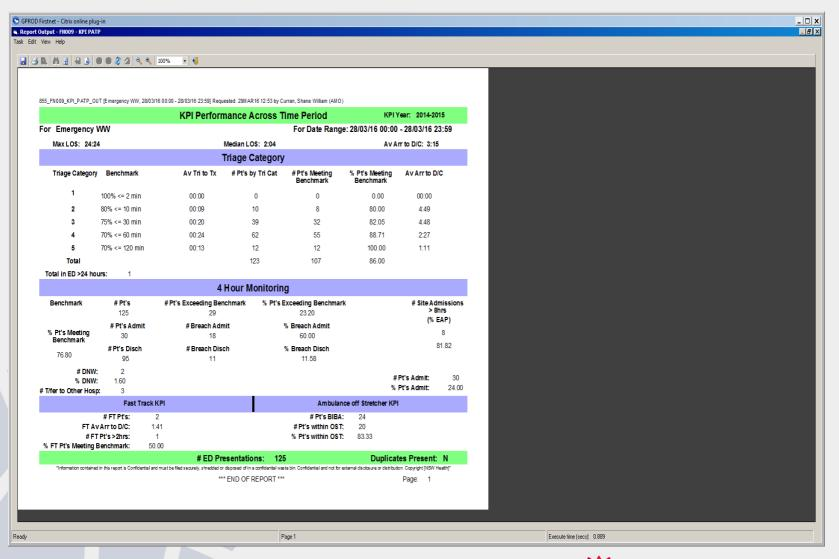
Usable

Timely

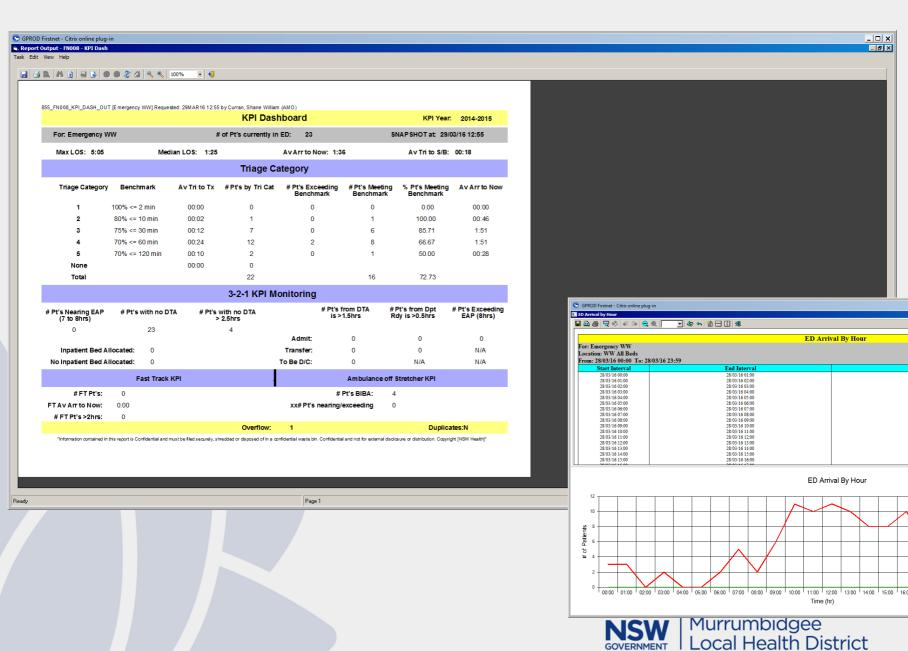












#### **ED** Dashboard

#### Front line staff need real time data

- ED Patient flow
  - Aviation versus road traffic models
  - Real time versus yesterdays or last years data







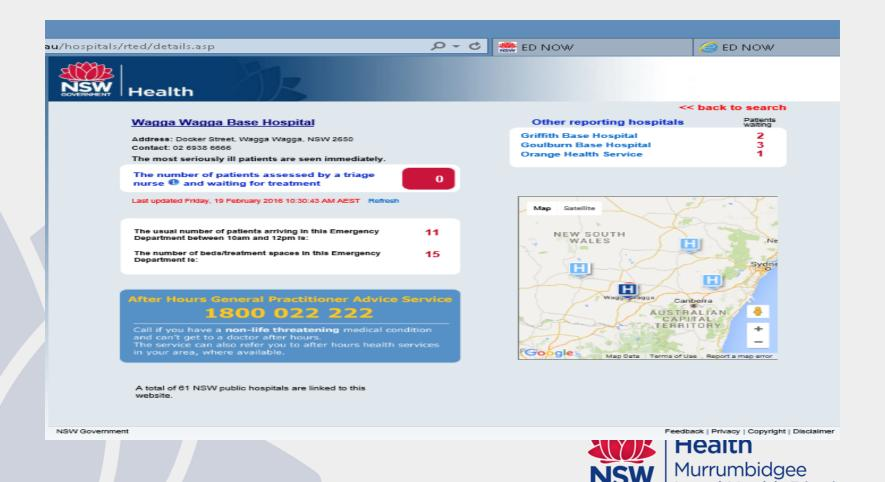
#### ED - Now

- A Single portal for pre calculated results for what's happening in our Emergency Department – now
- Potential to save 80 hours a day (statewide) of Clinicians and Nurses, managers, and admin in
  - Running report
  - Calculating results
  - Understanding and making decision on "stale" data
- Actionable insight at staff's fingers, no longer looking back, but looking forward.
   Health

Murrumbidgee

ocal Health District

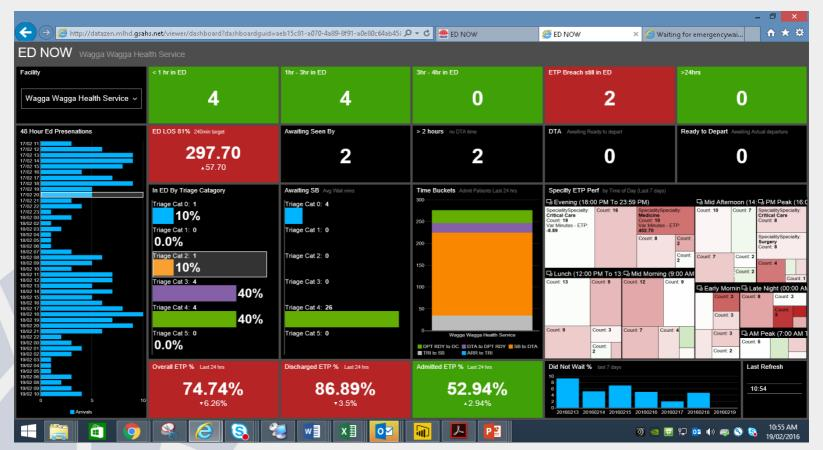
#### What Real time looked like



Local Health District



#### **ED - NOW**

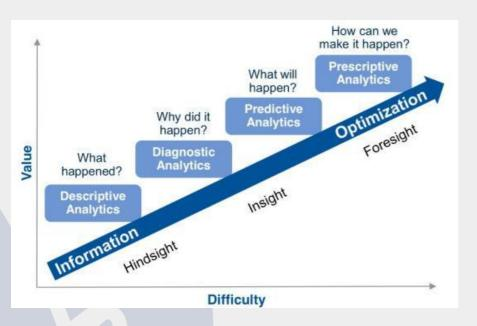




# A new level of insight – Seen by to Referral and Inpatient turn around time



#### The Last Step of analytics



Previously we have focused on the "what happened"

Monthly KPI reporting

Whole of hospital has looked at "Why" it has happened

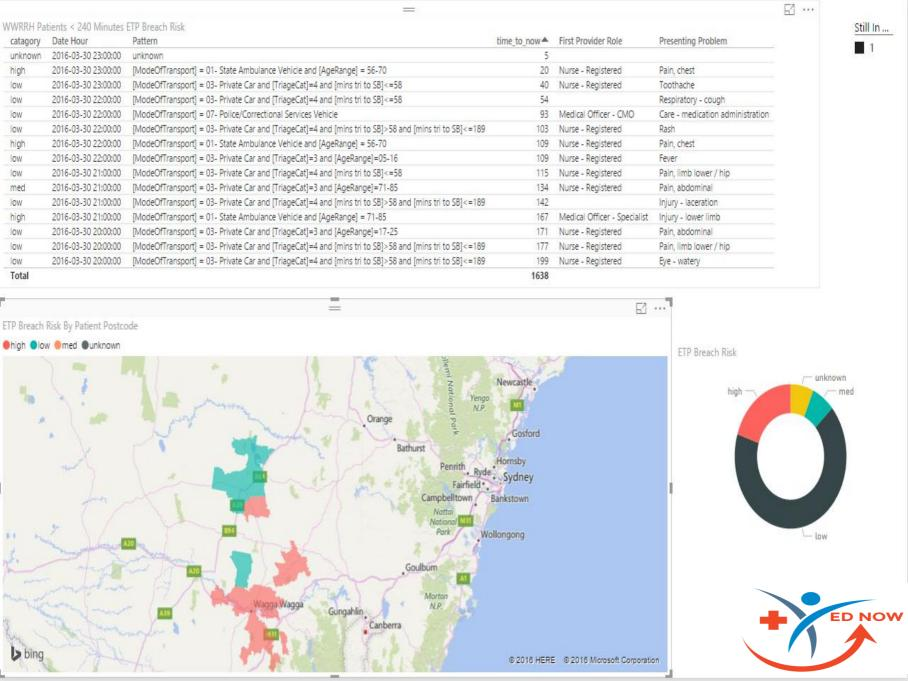
- Models of Care
- Back of house
- Winter strategies

MLHD has implemented "What will happen"

 Real-time Predication of ETP Breaches on Presentation to ED

Work underway with Dr Shane Curran to look at understanding the predications, and providing prescriptive "decision support" to prevent ETP Breaches.





#### Data usage

- Predictive
- What if's
- Initiation of management strategies



### What will this help with

- Depends who you are
  - Front line
  - Flow manager
  - Whole of health
  - General manager
  - CEO



## Questions?

