





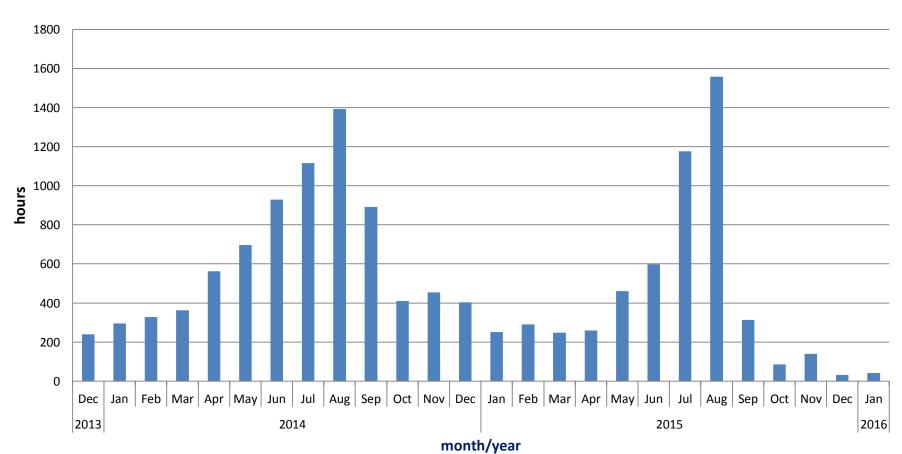


2015 -16

- PAT Team
- Whole of Health Demand Escalation Framework
- Improved transparency
- Improved communication
- Improved engagement



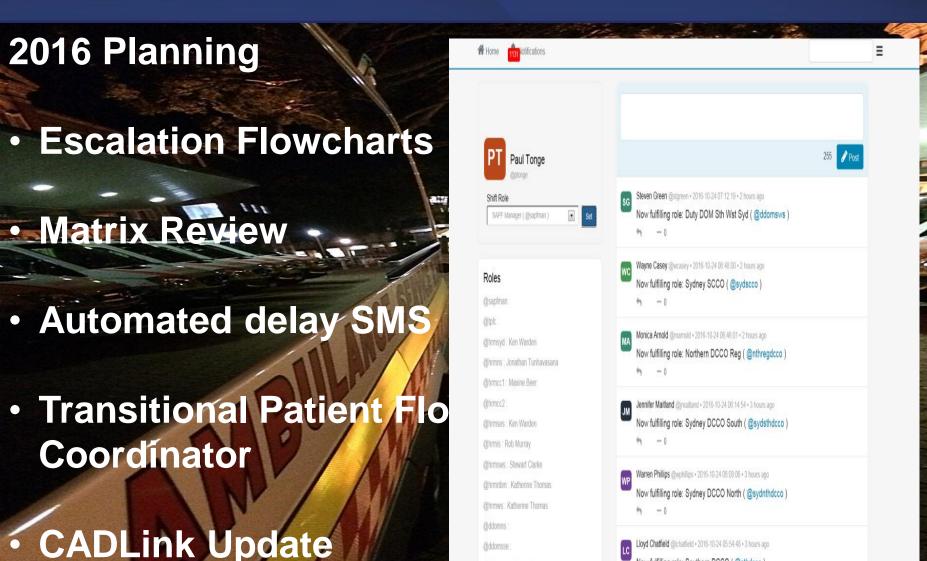
Sydney Metropolitan & Central Coast - ART Utilisation 2014 - 2015











@ddomsws Steven Green

Now fulfilling role: Southern DCCO (@sthdcco

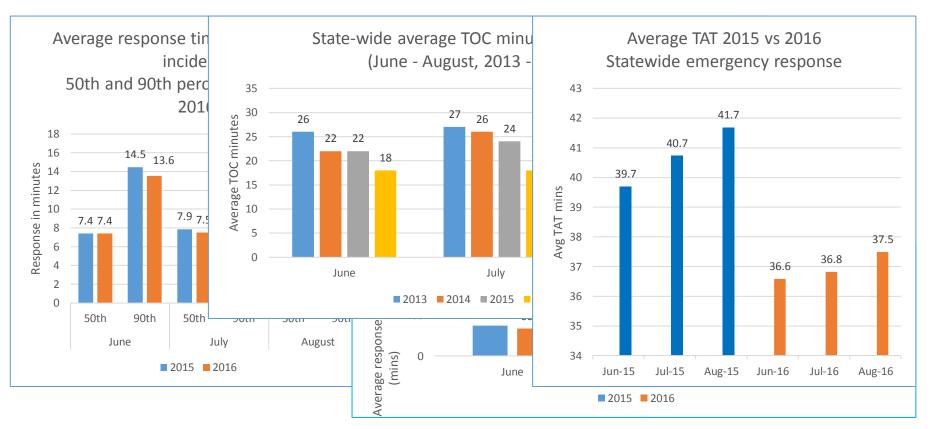


Performance

1. Response performance

2. TOC performance

3. TAT performance





- Approximately 15% improvement in 50th percentile response times for Priority 3 workload
- **Approximately 10%** improvement in hours of missed meal breaks for paramedics
- **Approximately 30%** decrease in end of shift overtime
- **Turn Around Time** Productivity returned

 June 2,246.7 hrs,

 July 2,969.4 hrs and

 August 3,373.8 hrs

