

# ED Nurse - Led Discharge

Presented by Alana Clements and Rochelle Cummins

Clinical Nurse Consultants St George Emergency Department

Acknowledgements to Dr Peter Grant

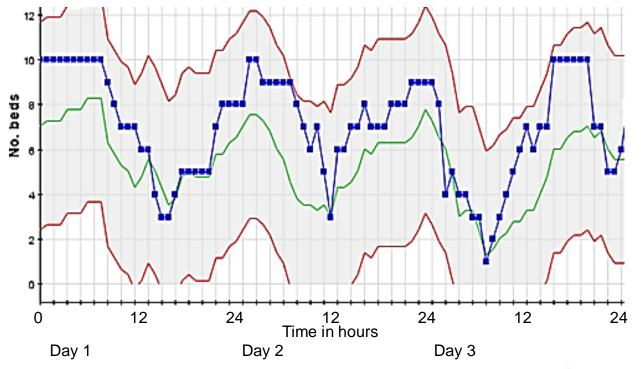
May 2018

# **Case for Change**

- ED SSU 10 bed unit
- Approximately 540 admissions/month
- EDSSU utilisation has a positive influence on patient flow and ETP
- Medical officers needing to leave clinical area to review and discharge identified as a barrier to SSU usage
- Increased LOS in SSU awaiting discharge
- Adverse impact on patient satisfaction and ETP
- Lightfoot data highlighted latent capacity after hours

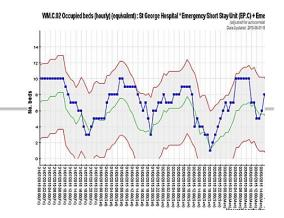


### SSU Occupancy by Hour





# Goals



- Enhanced utilisation of EDSSU
- Increased afterhours EDSSU discharges
- Reduced ED and EDSSU LOS
- Greater medical focus on managing new arrivals
- Enhanced departmental flow
- Improved admitted and discharged ETP
- Engagement and empowerment of nursing staff
- Greater patient satisfaction




# **Project Description**

- Data revealed low risk/high discharge diagnoses in EDSSU
- Started with 2 diagnosis and now 5:
  - ✓ Gastroenteritis
  - ✓ Low risk ACS
  - ✓ Uncomplicated renal colic
  - ✓ Tonsillitis
  - ✓ Hyperemesis Gravidarum
- Reduced medical workload for discharge process
- Increased nursing involvement in discharge process



# **Project Description**

- Engagement of medical and nursing staff early in project development
- Gathered supporting data from lightfoot
- Draft form and project description circulated
- Nursing and Medical education
- NLD data collated





Health South Eastern Sydney Local Health District



Nurse Led Discharge Form Gastroenteritis

FAMILY NAME:	MRN:	
GIVEN NAME:	Male Fem	ale: 🗆
DOB:	M.D	
ADDRESS		
LOCATION / WARD:		
COMPLETE ALL DETAILS	R AFFIX PATIENT LABEL HE	RE

#### PART A: MEDICAL REVIEW (EDSS or ED Registrar)

#### Diagnosis:

	Medical Checklist for suitab	ility for nurse led discharge
	Clear diagnosis of uncomplicated gastroenter	itis
	No IV narcotic analgesia administration within	the last 4 hours
	Clinical documentation completed	
	Clear medical plan documented	
	Discharge plan documented (discharge letter	to be completed prior to discharge home)
	Follow up plan and discharge advice docume	nted
	Script completed if required	
	Patient informed of plan	
	If no to any of above the patient is	not suitable for nurse led discharge
Pati	ent suitable for criteria nurse led discharge	Patient requires ED medical review prior to discharge
MO nam	ne:	Signature:



	More than 2hrs since last vomit post trial of oral fluids		
	No narcotic analgesia administration within the last 4 hours		
	Observations BTF with no downward trends		
	Postural BP with no postural drop of ≥15mmHg - If yes continue with nurse led discharge - If no cease nurse led discharge and escalate to a medical officer		
	The patient is ambulant		
	Ensure patient discharge letter complete on eMR. Print and give to patient.		
	Script is completed if required		
	Patient is aware of discharge instructions and follow up plan		
	NOK aware		
	Transport arranged		
	If no to any of above the patient is not suitable for nurse led discharge Medical review needs to be completed prior to discharge		
Pa	tient discharged as per nurse led discharge		
Con	nplete FirstNet discharge procedure (discharge checklist and senior nurse sign off) and document in clinical notes that patient has been discharged as per Nurse-Led Discharge policy		

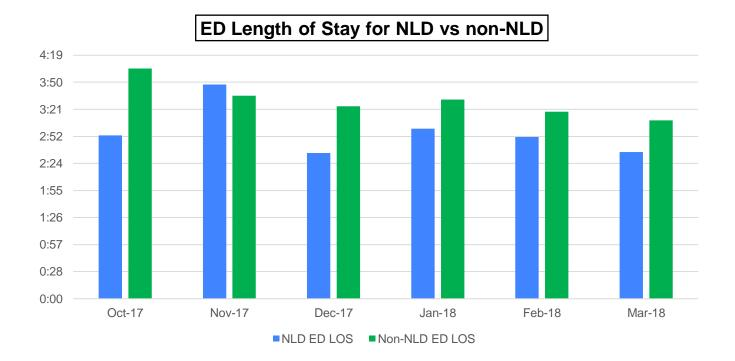
South Eastern Sydney Local Health District

# **Key Outcomes**

- Positive response from nursing and medical staff
- Empowerment of nurses
- Increased utilisation of NLD
- Decreased LOS in ED and EDSSU
- Nil adverse patient outcomes



# ED LOS

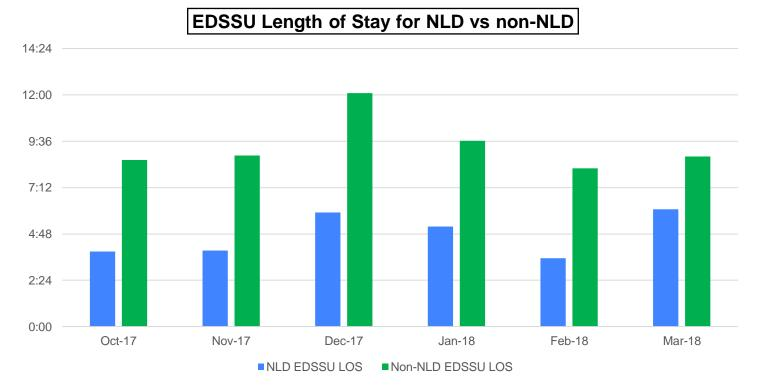


Combined Average Oct 17 - March 18 ED LOS

- NLD = 2:57 Hrs
- Non NLD = 3:31 Hrs



# **EDSSU LOS**



Combined Average Oct 17 - March 18 EDSSU LOS

- NLD = 4:45 Hrs
- Non NLD = 9:22 Hrs



## **Total NLD/month**

**Total NLD/month** 



# **Future Direction**

- Changing perceptions of ED discharge processes.
- NLD pathway to become part of standard practice.
- Formalising NLD process.
- Increase scope of diagnoses
  - Urinary retention
  - Post Procedural Sedation
  - Migraine
- NLD process adopted across the district.



### Questions



